Addressing Adolescent Substance Use in North Dakota Using Screening, Brief Intervention and Referral to Treatment (SBIRT)

Maridee Shogren DNP, CNM, CLC Christine Harsell DNP, ANP-BC



Mountain Plains ATTC (HHS Region 8)

Addiction Technology Transfer Center Network Funded by Substance Abuse and Mental Health Services Administration

Disclaimer and Funding Statement

This presentation was prepared for the Mountain Plains Addiction Technology Transfer Center (Mountain Plains ATTC) under a cooperative agreement from the Substance Abuse and Mental Health Services Administration (SAMHSA). All material appearing in this presentation, except that taken directly from copyrighted sources, is in the public domain and may be reproduced or copied without permission from SAMHSA or the authors. Citation of the source is appreciated. Do not reproduce or distribute this presentation for a fee without specific, written authorization from the Mountain Plains ATTC. For more information on obtaining copies of this presentation please email <u>abby.moore.1@und.edu</u>

At the time of this presentation, Tom Coderre served as acting SAMHSA Assistant Secretary. The opinions expressed herein are the views of Maridee Shogren and Chris Harsell and do not reflect the official position of the Department of Health and Human Services (DHHS), or SAMHSA. No official support or endorsement of DHHS, SAMHSA, for the opinions described in this presentation is intended or should be inferred.

The work of the Mountain Plains ATTC is supported by grant TI080200_01 from the Department of Health and Human Services, Substance Abuse and Mental Health Services Administration.

The Mountain Plains Addiction Technology Transfer Center

The Mountain Plains Addiction Technology Transfer Center (Mountain Plains ATTC) supports and enhances substance use disorder treatment and recovery services for individuals and family members throughout Region 8 (Colorado, Montana, North Dakota, South Dakota, Utah and Wyoming).

We belong to the Technology Transfer Center (TTC) Network, a national network of training and technical assistance centers serving the needs of mental health, substance use and prevention providers. The work of the TTC Network is under a cooperative agreement by the Substance Abuse and Mental Health Service Administration (SAMHSA).



Twitter: @MT_Plains_ATTC Website: https://attcnetwork.org/centers/mountain-plains-attc/home

Evaluation Information

The AHTTC is funded through SAMHSA to provide this training. As part of receiving this funding we are required to submit data related to the quality of this event.

At the end of today's training please take a moment to complete a **<u>brief</u>** survey about today's training.

The use of affirming language inspires hope and advances recovery.



The ATTC Network uses affirming language to promote the promises of recovery by advancing evidence-based and culturally informed practices.



Addressing Adolescent Substance Use in North Dakota Using Screening, Brief Intervention and Referral to Treatment (SBIRT)

> Maridee Shogren DNP, CNM, CLC Christine Harsell DNP, ANP-BC



Mountain Plains ATTC (HHS Region 8)

Addiction Technology Transfer Center Network Funded by Substance Abuse and Mental Health Services Administration

Upon completion of this session, participants will be able to:

- Identify one screening tool validated for use with adolescents.
- Demonstrate a brief intervention utilizing the FLO algorithm.
- Discuss ways in which SBIRT could be implemented in your setting.



ATTC (HHS Region 8) Addiction Technology Funded by Substance Abuse

Addiction Technology Transfer Center Network Funded by Substance Abuse and Mental Health Services Administration

What is SBIRT?

- Screening
 - · Universal, quick assessment for use and severity of use
 - Occurs in a variety of settings (e.g., public health, primary care settings, social services)
- Brief Intervention
 - Brief motivation and awareness-raising
 - Short conversation intended to reinforce abstinence, stop or reduce substance use
- Referral to Treatment
 - Specialty care
 - 5-12 sessions
- SBIRT promotes behavior change but can also reaffirm motivations to remain abstinent

Osborne & Benner (2012), SAMHSA (2012)

SBIRT in Adolescents

- · SBIRT has mostly been studied in adults
- US Preventive Services Task Force Recommendation Statement: The evidence is insufficient to determine the benefits and harms of screening for unhealthy alcohol use/unhealthy drug use in adolescents aged 12 to 17 years...
- https://www.uspreventiveservicestaskforce.org/uspstf/recommendation/drug-use-illicit-screening
- https://www.uspreventiveservicestaskforce.org/uspstf/recommendation/unhealthy-alcohol-use-in-adolescents-and-adultsscreening-and-behavioral-counseling-interventions
- However:
 - American Academy of Pediatrics supports use of SBIRT
 - https://pediatrics.aappublications.org/content/pediatrics/138/1/e20161210.full.pdf

Seven Reasons to Identify and Treat Adolescent Substance Use

https://www.aap.org/en-us/Documents/substance_use_screening_implementation.pdf



1. Adolescent Substance Use is Common

- Adolescents are at the highest risk for experiencing health problems related to substance use (Committee on Substance Abuse, 2015)
- Alcohol, marijuana, tobacco are the most commonly used by youth
- · Alcohol use tends to be episodic and heavy
 - >90% consumed is in the context of binge

3. Vulnerability for brain development and maturation

- Adolescence:
 - · Extends from age 9y into third decade of life
- Adolescent brain particularly vulnerable to toxic effects
 - Alcohol damages hippocampus
 - Poorer school performance
- Persistent marijuana use associated with neuropsychological impairments
 - · Stopping use doesn't fully restore this functioning

4. Use increases over time

- IMPORTANT to start screening and brief intervention early
 - Attempt to prevent or delay alcohol use as long as possible
 - Think outside of the box...screening is not limited to the pediatrician's office!
 - · Collaboration with schools
 - · Alcohol is often the first substance tried
 - When adolescents screen positive for one risky behavior, it is generally a good marker of others

5. Use in adolescence associated with harm in adulthood

- The earlier an adolescent begins using substances, greater the chance of continuing to use and developing substance use problems later in life
 - People who begin to drink before age 15y are 5x as likely to develop alcohol dependence or abuse
 - Adolescents who try marijuana at 14y or younger are 6x as likely to meet criteria for illicit drug dependence or abuse later in life

6. Underestimation of prevalence of adolescent substance use

- Even "GOOD" kids use
- Use of personal or clinical judgment alone underestimates number of adolescents using
- Universal screening is necessary
 - While 88% of pediatricians screen, only 23% use a validated tool (AAP, 2014)

7. Pediatric providers can help

- Many adolescents visit a provider every year
- Universal screening = opportunity for education, to encourage healthy and smart choices
- Confidential discussions may help adolescents avoid and/or reduce use leading to a marked impact on future behaviors

Terms

- Because NO amount of alcohol use in adolescence is acceptable, any drinking is considered "Unhealthy Drinking"
- NIAAA defines moderate- and high-risk use based on days of alcohol use in the past year, by age group:

Moderate risk:

Ages 12-15 y: 1 d/y Ages 16-17 y: 6 d/y Age 18 y: 12 d/y

Highest risk: Age 11 y: 1 d

Ages 12-15 y: 6 d Age 16 y: 12 d Age 17 y: 24 d Age 18 y: 52 d

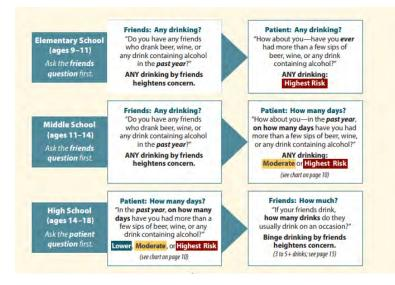
Screening Tools Validated for Use with Adolescents

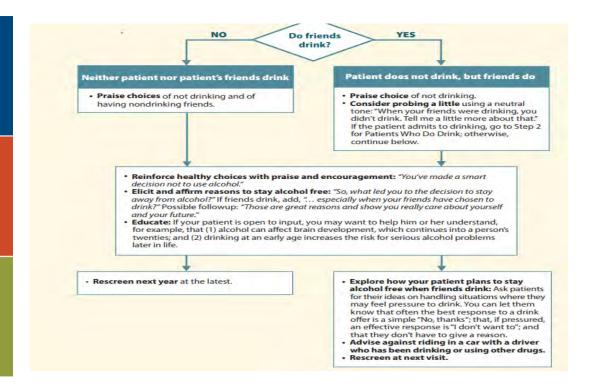
- S2BI
 - Frequency screen for tobacco, alcohol, marijuana, illicit drug use
- NIAAA Youth Alcohol Screen
 - Two questions; screens for friends use and own use
- CRAFFT 2.0/2.1
 - · Quickly identifies problems associated with substance use
- BSTAD
 - · Screens for tobacco, alcohol, other drugs
- GAINNS
 - · Assesses both SUDs and mental health disorders
- AUDIT
 - · Assesses risky drinking

Encouraging Honest and Accurate Answers During Screening

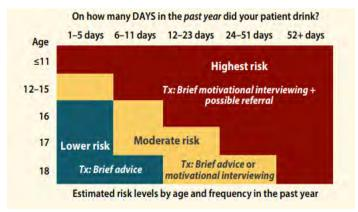
- Build alone time
 - Sensitive issues
- Explain confidentiality policy*
 - Do NOT single students out, "Good kids" also drink!
 - Talk to ALL adolescents about alcohol use and other health risks
 - Purpose of screening is to keep them healthy and offer good advice

Two Screening Questions





Number of Drinking Days



CRAFFT 2.1 (updated 2017)

- Screening tool for use with children under the age of 21
- Three pre-screen questions followed by a series of 6 questions
- Developed to screen adolescents for high risk alcohol and other drug use disorders <u>simultaneously</u>
- Available in several different languages and templates for clinician interview or self-administered version
 - <u>https://crafft.org/</u>

The CRAFFT Interview (version 2.1)


Begin: "I'm going to ask you a few questions that I ask all my patients. Please be honest. I will keep your answers confidential."

Part A

, artri				
During the PAST 12 MONTHS, on how m	any days did you:		-	
 Drink more than a few sips of beer, wine, or a alcohol? Put "0" if none. 	# el day			
Use any marijuana (weed, oil, or hash by smoking, vaping, or in food) or "synthetic marijuana" (like "K2," "Spice")? Put '0' if none. Use anything else to get high (like other illegal drups, prescription or over-the-counter medications, and things that you snift, huff, or vape)? Put '0' if none.			# of stays # of stays	
Yes	No 🗌			
1				
Ask CAR question only, then stop	Ask all six CRAFFT' qu	estions	below	
Part B		No	Yes	
C Have you ever ridden in a CAR driven by sor who was "high" or had been using alcohol or	neone (including yourself) drugs?			
Do you ever use alcohol or drugs to RELAX, feel better about yourself, or fit in?				
Do you ever use alcohol or drugs while you are by yourself, or ALONE?				

 Show your patient his/her score on this graph and discuss level of risk for a substance use disorder.

Percent with a DSM-5 Substance Use Disorder by CRAFFT score



"Data source: Machel SG, Kelly SM, Gryczynaki J, Myers CP, O'Grady KE, Kirk AS, & Schwartz RP. (2014). The CRAFFT cut-points and DSM-5 ontenia for alcohol and other drugs: a revealuation and resramination. Substance Alaxe, 35(4), 378–80.

2. Use these talking points for brief counseling.

Ć

E

3.

E	1	REVIEW screening results For each "yes" response. "Can you tell me more about that?"
3	2	RECOMMEND not to use "As your doctor (nurschealth care provider), my recommendation is not to use any alcohd, manyaana or other drug because they can. 1) Harm your developing brain, 2) Interfere with learning and memory, and 3) Put you in embarrassing or dangerous situations."
2	3	RIDING/DRIVING risk counseling "Motor vehicle crashes are the leading cause of death for young people. I give all my patients the Contract for Life. Please take it home and discuss it with your parent/siguardians to create a plan for safe rides home."
22	4.	RESPONSE elicit self-motivational statements Non-users: "If someone asked you why you don't drink or use drugs, what would you say?" Users: "What would be some of the benefits of not using?"
2	5.	REINFORCE self-efficacy " believe you have what it takes to keep alcohol and drugs from getting in the way of achieving your goals "
Give p	ati	ent Contract for Life. Available at www.craft.org/contract
Repro	duce	John R. Knight, MD, Boston Children's Hospital, 2018 d with permission from the Center for Addrescent Substance Abuse Research (CeASAR), Boston Children's Hospital.

NOTICE TO CLINE STAFF AND MEDICAL RECORD. The internation on the page a productive by several leaves of confront ally rules (1, CFL Part 2, when surface descloses of the information unless authorized by several services and the production of the production of the information in NOT sufficient. https://ceasar.childrenshopstal.org/wp-content/uploads/2018/04/CRAFFT-2,1_Clinician-Interview_2018-04-23.pdf

*Two or more YES answers suggest a serious problem and need for further assessment. See back for further instructions

F Do you ever FORGET things you did while using alcohol or drugs?

T Have you ever gotten into TROUBLE while you were using alcohol or drugs?

our drinking or drug use?

Do your FAMILY or FRIENDS ever tell you that you should cut down on

(617) 355-5433 www.ceasar.org For more intormation and versions in other languages, see www.ceasar.org

Brief Intervention

- Short dialogue focused on prevention, reducing/stopping substance use
 - Only 5-10 minutes may be needed!
- The goal is to identify and effectively intervene with those at moderate or high-risk for psychosocial or health care problems related to their substance use by
 - Moderating alcohol consumption
 - Eliminating harmful drinking practices
 - · Decreasing or eliminating drug use
 - Providing education
 - · Encouraging healthy, smart choices

Lower Risk

- Provide brief advice: "I recommend that you stop drinking, and now is the best time. Your brain is still developing, and alcohol can affect that. Alcohol can also keep you from making good decisions and make you do things you'll regret later. I would hate to see alcohol interfere with your future."
- Notice the good: Reinforce any strengths and healthy decisions.
- Explore and troubleshoot the potential influence of friends who drink or binge drink.

Moderate Risk

- Does the patient have alcohol-related problems?
 If no, provide beefed-up
 - brief advice: Start with the brief advice for Lower Risk patients (at left) and add your concern about the frequency of drinking.
 - If yes, conduct brief motivational interviewing to elicit a decision and commitment to change (see page 29).
- Ask if parents know: See suggestions for Highest Risk patients (at right).
- Arrange for followup, ideally within a month.

Highest Risk

- Conduct brief motivational interviewing to elicit a decision and commitment to change, whether or not you plan to refer (see page 29).
- Ask if parents know: If so, ask patient permission to share recommendations with them. If not, take into account the patient's age, the degree of acute risk posed, and other circumstances, and consider breaking confidentiality to engage parent(s) in follow-through.
- Consider referral for further evaluation or treatment based on your estimate of severity (see page 23).
- Arrange for followup within a month.

If you observe signs of acute danger, such as drinking and driving, high intake levels per occasion, or use of alcohol with other drugs, take immediate steps to ensure safety (see page 21).

FOR ALL PATIENTS WHO DRINK

- Collaborate on a personal goal and action plan for your patient. Refer to page 31 for sample abstinence, cutting back, and contingency plans. For some patients, the goal will be accepting a referral to specialized treatment.
- Advise your patient not to drink and drive or ride in a car with an impaired driver.
- Plan a full psychosocial interview for the next visit if needed.

Go With The FLO!

• The FLO (Feedback, Listen, Options) mnemonic was developed to encompass the three major elements of a brief motivational intervention.

Give Feedback

Ask Permission:

"Is it ok if we talk about your answers?"

Give Information:

"We know that drinking or drug use at your age puts you at risk for [insert]."

Elicit Reaction:

"What are your thoughts on that?"

It's also OK to CUS!

- I am Concerned about.....
- I am Uncomfortable with.....
- I believe (whose) Safety is at risk

Listen

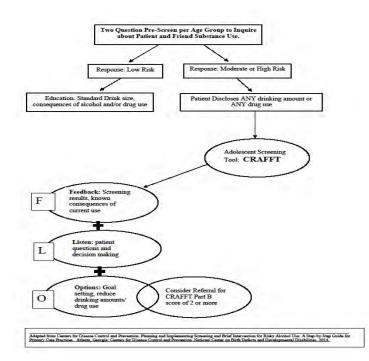
- Answer questions
- Assist with decision making

Options

- "What are some options/steps that will work for you?"
- "What do you think you can do to stay healthy and safe?"
- "Tell me about a time when you overcame challenges in the past. What kinds of resources did you call upon then?
- Which of those are available to you now?"

Assessing Readiness





Referral To Treatment

- What is Treatment?
- Assumption by many that this means residential care This is false
- "Treatment" may include
 - · Chemical use assessment and counseling
 - A continuum of care from outpatient to residential with any steps in between
 - Medications
 - · Self-help programs and Recovery support groups for teens
 - (e.g., Alcoholics Anonymous)
 - · Complementary/wellness activities (e.g., diet, exercise, meditation)
 - · Combinations of the above

Referral To Treatment

- Other considerations...
 - · Where are your resources?
 - · What is your institution's protocol for referral?
 - · Is your infrastructure ready for internal referrals?
 - · Help identify services available in your community
 - Consider having a resource manual handy: phone numbers, contact persons, insurance information, costs

Next Steps ...

- · How do you plan to implement SBIRT?
- · Who will be doing the screening?
 - Staff buy-in, workflow must be considered
- Resources
 - SAMHSA
 - <u>https://www.samhsa.gov/underage-drinking</u>
 - · NIAAA Youth Guide and Pocket Guide (available for free download)
 - <u>https://www.niaaa.nih.gov/publications/clinical-guides-and-manuals/alcohol-screening-and-brief-intervention-youth</u>
 - American Academy of Pediatrics
 - <u>https://www.aap.org/en-us/advocacy-and-policy/aap-health-initiatives/Pages/Substance-Use-Screening.aspx</u>

Questions?

Mountain Plains ATTC (HHS Region 8)

Δ

Addiction Technology Transfer Center Network Funded by Substance Abuse and Mental Health Services Administration

Evaluation Information

The ATTC is funded through SAMHSA to provide this training. As part of receiving this funding we are required to submit data related to the quality of this event.

At the end of today's training please take a moment to complete a **<u>brief</u>** survey about today's training.