



enter *for* Rural Health

ity of North Dakota of Medicine & Health Science

Dentistry as Primary Care

Talking with your Patients about Safe Drinking Water and Community Water Fluoridation (CWF)

Johnny Johnson Jr., DMD, MS American Fluoridation Society <u>DrJohnny@AmericanFluoridationSociety.org</u> C: 727-409-1770

Objectives for Today

- Attendees will be able to describe the benefits of Safe Drinking Water over bottled water
- Attendees will learn, understand, and be able to share with their patients the importance of oral health and fluoride
- Attendees will be able to address CWF and impact on dental disease
- Attendees will be able to address the status of fluoride and CWF in North Dakota

Safe Drinking Water

Bottled Water vs Tap Water



The Benefits of Safe Drinking Water

Bottled Water: Concerns

- Regulated by FDA Food
- Doesn't have strict controls which are applied to tap water
- Precautions by EPA¹:
 - Some people may wish to take special precautions with the water they drink. In particular, people with immune systems that are weakened by AIDS, chemotherapy or transplant medications are more vulnerable to microbial contaminants in drinking water such as Cryptosporidium² *



Source: Accessed May 1, 2021 Water Health Series Bottled Water Basics (epa.gov)
 Pregnant mothers



The Benefits of Safe Drinking Water

Bottled Water^{1,2}: Concerns

- Distrust of tap water
- Perceived as more pure than tap
- Estimated by 2055 there will be more plastic bottles in oceans than fish
- Landfill nightmare
- No requirement to list background fluoride content – range from ND – double that in CWF¹
- Mold Kroger recall³





- Source: Accessed March 21, 2022: Information available by calling manufacturer or searching on website International Bottled Water Association <u>Bottled Water |</u> <u>International Bottled Water Association</u>
- International Bottled Water Association Source Accessed March 21, 2022: Information on Fluoridated Bottled Water: <u>IBWA</u> webpage
- <u>weapope</u> 3. Source: Kroger recalls "Comfort for Baby" water because of mold, December 2017; <u>https://bit.ly/20KMipm</u> 5

The Benefits of Safe Drinking Water

Tap Water

- Purest water available on planet U.S.
- Undergoes strict testing requirement of the EPA
- Constantly monitored for impurities (contaminants)
- <u>Hesitancy to use</u>, especially among immigrants whose tap water was not clean – were encouraged to drink bottled water





Fluoride and community water fluoridation (CWF)

Preventing the disease for which our profession began



CWF: Nature's way to prevent tooth decay

- Fluoride is a natural **mineral** found in all bodies of water
 - > It is found in lakes, rivers and groundwater.
 - > Ocean water contains 0.8 to 1.4 mg/L of fluoride.
 - Optimal level for caries prevention is 0.7 mg/L (ppm)
- Nearly 3 in 4 U.S. residents (73%) who are served by a community water system receive water that is fluoridated.
- CWF reduces cavities by 25% for adults and children over their lifetimes.



(Sources: Centers for Disease Control and Prevention, "Fluoridation Basics," web page updated January 28, 2021; Kanduti D, Sterbenk P, Artnik B. Fluoride: A Review of Use and Effects on Health, MateriaSocioMedica, 2016, 28:2)

9

To learn about the history of fluoridation

Read the **Story of Fluoridation:** https://www.nidcr.nih.gov/health-info/fluoride/the-story-of-fluoridation

NIH National Institute of Dental and Craniofacial Research

The Story of Fluoridation

It started as an observation, that soon took the shape of an idea. It ended, five decades later, as a scientific revolution that shot dentistry into the forefront of preventive medicine. This is the story of how dental science discovered-and ultimately proved to the world-that fluoride, a mineral found in rocks and soil, prevents tooth decay. Although dental caries remains a public health worry, it is no longer the unbridled problem it once was, thanks to fluoride.

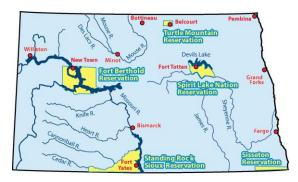
A Mysterious Disorder



In 1909 Dr. McKay (r) persuaded the Colorado State Dental Association to invite Dr. Green Vardiman Black (l), one of the nation's most eminent dental researchers, to attend 1909 convention where McKay's findings were to be presented. The two men began joint research and discovered other areas of the country where brown staining of teeth occurred.

North Dakota leads the nation in CWF

- North Dakota ranks #5 in the U.S. of residents on community water systems having CWF
- 96.5% of residents receive CWF
- 688,710 out of 713,531 people in state
- <u>Far exceeds</u> the Healthy People 2030 Goal for CWF in the U.S. of 77.1%





AMERICAN FLUORIDATION SOCIETY

> (Source: CDC fluoridation statistics, 2018; https://www.cdc.gov/fluoridation/statistics/2018stats.htm Healthy People 2030 goal for CWF accessed 3-21-2022) 10

+

+

Both forms of fluoride are needed

CDC Centers for Disease Control and Prevention CDC 24/7: Saving Lives, Protecting People™

Community Water Fluoridation

What is community water fluoridation?

Does my public water system add fluoride to the water?

If I am drinking water with fluoride, why do I also need to brush with toothpaste that contains fluoride?

Both drinking water and toothpaste with fluoride provide important and complementary benefits. Fluoridated water keeps a low level of fluoride in saliva and dental plaque all day. The much higher concentration of fluoride in toothpaste offers additional benefit. Fluoride slows the activity of bacteria that cause decay and combines with enamel on the tooth surface to make it stronger and better able to resist decay. Together, the two sources offer more protection than using either one alone.



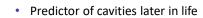
(Source: Centers for Disease Control and Prevention, "Community Water Fluoridation" webpage, March 21, 2022.)

Dental cavities – a devastating disease

Dental cavities are the **most common chronic disease** for children and teens. It's significantly more common than *asthma, obesity, and diabetes*. **Infectious and Transmissible**

- Severe pain (toothaches)
- Difficulty in chewing
- Poor weight gain
- Difficulty concentrating





Costly to treat

Deaths





The head really is connected to the body

Oral Health – Systemic Health Implications

- Facial Cellulitis
- Systemic infection Septicemia, brain abscess
- Diabetes Strong evidence exists for a causal link between periodontal disease
- Obesity
- Coronary artery disease
- Metabolic syndrome
- Pregnancy outcomes/Preterm labor
- Oral health after menopause
- Rheumatoid Arthritis





(Source: Smiles for Life curriculum; "The Relationship of Oral and Systemic Health"; Personal photo courtesy Dr. Jay Kumar)

Clinical Case #1



Community Water Fluoridation

- 1. Cessation effects
- 2. Impact on Early Childhood Caries (ECC)
- 3. Sources of information on scientific-fictious claims

Community Water Fluoridation

- **1. Cessation effects**
- 2. Impact on Early Childhood Caries (ECC)
- 3. Sources of information on scientific-fictious claims



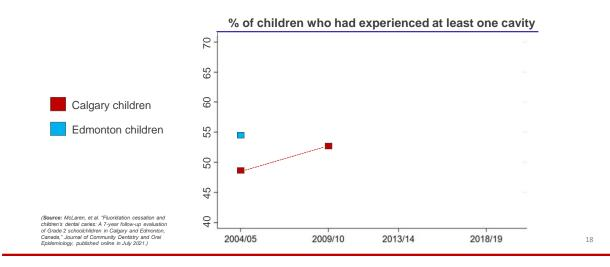
AMERICAN FLUORIDATION SOCIETY

1. What happens when a community ends fluoridation?



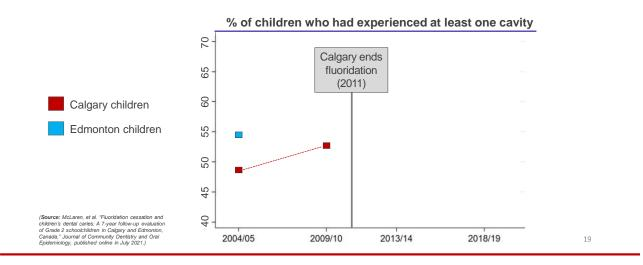
Two Canadian cities fluoridated their water

STUDY: What percentage of 2nd grade children had at least one decayed, extracted, missing or filled primary teeth?



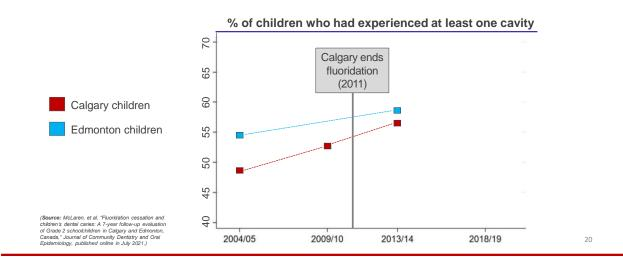
Then Calgary ended water fluoridation

STUDY: What percentage of 2nd grade children had at least one decayed, extracted, missing or filled primary teeth?



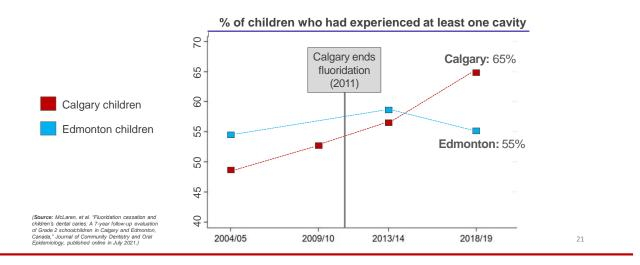
After Calgary ended fluoridation

STUDY: What percentage of 2nd grade children had at least one decayed, extracted, missing or filled primary teeth?

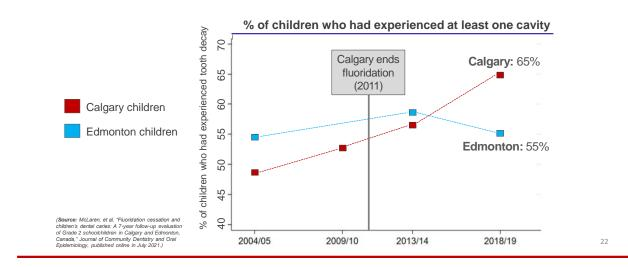


After Calgary ended fluoridation

STUDY: What percentage of 2nd grade children had at least one decayed, extracted, missing or filled primary teeth?



After Calgary ended fluoridation



Community Water Fluoridation

- 1. Cessation effects
- 2. Impact on Early Childhood Caries (ECC)
- 3. Sources of information on scientific-fictious claims

CWF impact on Early Childhood Caries

- U.S. and International studies confirm benefits for children – 66-75% drop in OR with GA for ECC
- Water Operators prevent more cavities by fluoridating the water than all of us can do in our lifetimes





AMERICAN FLUORIDATION SOCIETY

(Sources: J. Daley, "Tooth Decay: A Silent Epidemic, Especially For Poor Kids In Colo.," Colorado Public Radio, March 12, 2015; An alternative marker for the effectiveness of water fluaridation: hospital extraction rates for dental decay, a two-region study. Elmer et al, British Dental Jaurnal 2014; 216: E10; Klivitsky et al., "Hospitalizations for dental infections - Optimally versus ano-optimally fluoridated areas in Israel," Journal of the American Dental Association; Public Health England "Water Fluoridation: Health Monitoring <u>Report</u> for England 2022) 24

Full mouth restorative care





Stages of ECC









(Source: Smiles for Life curriculum: Early Childhood Caries)

Community Water Fluoridation - Opponents

- 1. Cessation effects
- Impact on Early Childhood Caries (ECC)
- 3. Sources of information on scientific-fictious claims

Common claims by opponents - FALSE

- No toxicological testing has been conducted on fluoride
- The ADA says it shouldn't be used in infant formula
- Fluorosis is a sign of toxic effects
- It causes ADHD

AMERICAN FLUORIDATION SOCIETY

- It causes Alzheimer's
- It harms the kidney, the immune system and other systems
- It's a conspiracy the phosphate fertilizer industry is disposing of its "hazardous waste"

- Cavities have fallen in all nations, so fluoridation must not matter
- Some people are allergic to fluoridated water
- It causes thyroid problems
- The only way fluoride works is by topical application
- This is "forced medication"
- The Cochrane Group says there's no evidence behind fluoridation
- Water systems should use a pharmaceutical grade of fluoride



References for refuting false claims

CDC: Water Fluoridation Information: General and specific information on CWF

American Fluoridation Society:

- · For the latest information on studies, explaining them, refutations, and scientific hyperlinks
- <u>Frequently asked questions</u>
- <u>Refuting common claims</u>

American Dental Association:

- <u>Fluoridation Facts</u>: Detailed information on common claims and charges made against CWF with answers and fully referenced
- Mouth Healthy: More information on Fluoridation from ADA

American Academy of Pediatrics:

<u>Campaign for Dental Health</u> Fluoridation Information and resources



Reading beyond the abstract

Purpose:

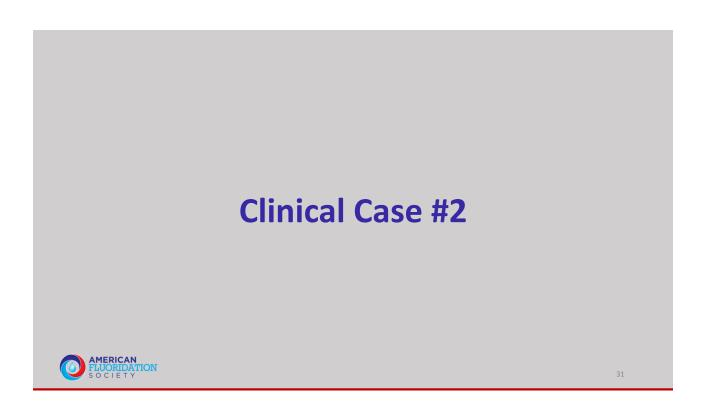
- To educate our own on how to ID good from poor studies
- A collaborative effort between the British Fluoridation Society and the American Fluoridation Society
- Addresses 9 key Suggestions for Assessing a Research Paper
- Goes through a recent paper on IQ
- Includes a "Spoof Paper" to apply your knowledge

How to Read a Study about Fluoride or Fluoridation



How to Read a Study about Fluoride or Fluoridation A guide for the non-expert

(Source: "How to Read a Study about Fluoride or Fluoridation")



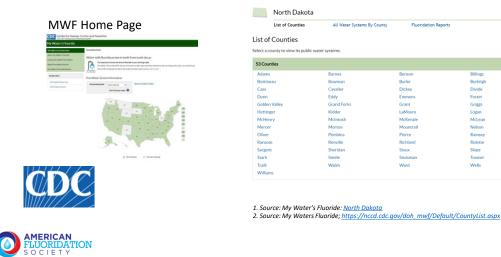
North Dakota Fluoride and CWF

How to locate this information



CDC's My Water's Fluoride

"My Waters Fluoride" (MWF) – CDC public website for Reports¹ and County level fluoride data²



Average Fluoride Levels by Month Report

My Water's Fluoride Home	
About My Water's Fluoride	
Community Water Fluoridation	
State Fluoridation Reports	
My Water's Fluoride Glossary	

Natural Systems Report

Average Fluoride Levels by Month Report

Report Op	otions													
Year: 2021	View Report													
Average Fluc	oride Levels by Month - North Dakota	,202	1					NE Exc	ort 🚑	Print				
PWSID	PWS Name	Jan	Feb	Mar	Apr	May	Jun	Jul	Aug	Sep	Oct	Nov	Dec	Avg
ND - 5301152	R & T WATER SYSYEM	0.65	0.70	0.58	0.63	0.62	0.66	0.61	0.51	0.51		0.91	0.70	0.64
ND - 5301012	WILLISTON CITY OF	0.56	0.45	0.52	0.50	0.60	0.57	0.68	0.67	0.62	0.65	0.64	0.66	0.59
ND - 5200458	HARVEY CITY OF		0.71	0.65	0.71	0.75	0.73	0.74	0.74	0.70	0.80	0.78	0.68	0.73
ND - 5100660	MINOT CITY OF	0.79	0.73	0.72	0.74	0.69	0.88	0.75	0.72	0.80	0.79	0.64	0.58	0.74
ND - 5000773	PARK RIVER CITY OF	1.08	0.94	1.04	0.93	1.00	1.12	1.10		0.98	1.00	1.12	0.90	1.02
ND - 5000408	GRAFTON CITY OF	0.93	0.92	0.79	0.77	0.90	0.96	0.98	0.83	0.80	0.86	0.96	1.03	0.89
ND - 4900622	MAYVILLE CITY OF	0.75	0.86	0.60	0.64	0.68	0.55	1.24	0.64	0.64	0.64	0.77	0.80	0.73
ND - 4900482	HILLSBORO CITY OF	0.60	0.70	0.60	0.60		0.70	0.70	0.70	0.60	0.60		1.13	0.69
	STUTSMAN RURAL WATER DISTRICT (GROUND	0.74	0.74	0.70	0.75	0.76	0.86	0.92	0.79	0.89	0.89	0.86	0.76	0.81



<u>Natural</u> Fluoride Levels in water – NOT CWF!!

Water's Fluoride	Report Op	otions	
Water's Fluoride Home	Enter a fluoride	concentration greater	than or equal to 0.6 r
Ay Water's Fluoride			
ity Water Fluoridation	Natural Syst	tems Report (No	orth Dakota)
idation Reports	Natural Fluor	ide Concentratio	n Greater Than o
r's Fluoride Glossary	PWSID	PWS Name	Primary County
	ND-0200510	KATHRYN CITY	Barnes

Average Fluoride Levels by Month Report

Natural Systems Report (North Dakota) Exect I a Print Natural Fluoride Concentration Greater Than or Equal To 0.60 mg/L							
PWSID	PWS Name	Primary County	Population Served	Natural Fluoride Level	Status 🔞		
ND-0200510	KATHRYN CITY OF	Barnes	50	0.63	Natural		
ND-0300553	LEEDS CITY OF	Benson	410	0.87	Natural		
ND-0600119	BOWMAN CITY OF	Bowman	1,586	1.95	Natural		
ND-0700344	FLAXTON CITY OF	Burke	63	0.92	Natural		

0.6 mg/L View Report

Natural Systems Report

Importance of knowing natural fluoride level

Fluoride Supplements

- When fluoride in water is suboptimal (<0.6ppm)
- For infants, children, and teens
- Prescribe fluoride supplements according to the ADA fluoride schedule
- Must take into account source of fluoride outside of the home: daycare, school

AMERICAN FLUORIDATION SOCIETY

4.00	Fluoride Ion Level in Drinking Water (ppm)*							
Age	<0.3	0.3-0.6	>0.6					
Birth-6 months	None	None	None					
6 months-3 years	0.25 mg/day**	None	None					
3-6 years	0.50 mg/day	0.25 mg/day	None					
6-16 years	1.0 mg/day	0.50 mg/day	None					
*1.0 part per million (ppm) = 1 milligram per liter (mg/L) **2.2 mg sodium fluoride contains 1 mg fluoride ion								



Inoculate your community - CWF challenges

Chairside chats:

- Discuss fluoride and water fluoridation at every checkup
- If your community is not fluoridated, discuss with the patient/parent that they're experiencing more cavities and more severe cavities than they would if their water was fluoridated
- If your community is fluoridated, discuss the healthiness of the teeth with the patient/parent and how fortunate we are to have fluoridated water
- If you are on well water, we will need to check it for fluoride level to see if it is adequate or not



Keep your community healthy and smiling





What questions do you have?

CONTACT INFORMATION

Julie Reiten Project ECHO Coordinator Center for Rural Health Julie.a.reiten@UND.edu



