

## **Population Health and Health Value** in a Rural Context

**Nursing 830 Clinical Applications** 

### March 20, 2024

### NDSU School of Nursing (Fargo and Bismarck)

**Presented by Brad Gibbens, Acting Director** and Assistant Professor



The University of North Dakota School of Medicine & Health Sciences

## Center for Rural Health

- Established in 1980, at The University of North Dakota (UND) School of Medicine and Health Sciences in Grand Forks, ND
- One of the country's most experienced state rural health offices
- UND Center of Excellence in Research, Scholarship, and Creative Activity
- Home to seven national programs
- Recipient of the UND Award for Departmental Excellence in Research

#### Focus on

- Educating and Informing
- Policy
- Research and Evaluation
- Working with Communities
- American Indians
- Health Workforce
- Hospitals and Facilities

#### ruralhealth.und.edu



#### **The Importance of Values**

#### Ultimately our values guide our perceptions toward health, health care, our view of the importance of "community", and the development of public health policy

"It is not what we have that will make us a great nation, it is how we decide to use it" Theodore Roosevelt

> "Vision is the art of seeing things invisible" Jonathan Swift

"Americans can always be relied upon to do the right thing...after they have exhausted all the other possibilities"

Sir Winston Churchill



# What is this whole "community thing" and rural health?

## Center for Rural Health

## Why should rural areas matter to you?

Rural areas are not only the source of much of our food, drinking water, energy production, and outdoor recreation, one in five Americans—including a disproportionate number of veterans and active-duty service members—live there, making the study of the health needs and challenges of rural Americans essential to us all.

NORC Walsh Center for Rural Health Analysis



#### What Is Rural Health?

- Rural health focuses on population health ("community") and improving overall health status for rural community members
- Rural health relies on infrastructure the organizations, resources, providers, health professionals, staff, and other elements of a health delivery system working to improve population health (the rural health delivery system)
- Rural health *is not* **urban health** in a rural or frontier area
- Rural health focuses on heath equity and fairness
- Rural health is very community focused and driven interdependent and collaborative
- Rural health is inclusive of community sectors 1) health and human services, 2) business and economics, 3) education, 4) faith based, and 5) local government



Rural Health The University of North Dakota School of Medicine & Health Sciences

#### Stutsman County



### **Rural and Urban Strengths and Weaknesses**

## Rural

## Urban

#### Strengths

Strong informal support network
 Fundraising
 Cohesive
 Established interdependence
 Collaboration

#### Weaknesses

•Skewed population demographics •Fluctuating economy

- •Resistance to change
- •Shortage of professionals
  - Lack of resources
  - •Over-tapped staff

#### Strengths

More stable/diversified economy
Availability of resources
Availability of professionals
Growing and diverse population
Change is natural

#### Weaknesses

Lack of cohesiveness
Limited informal support
Competition among providers
Competition for fundraising
More contentious-fractions
Less sense of "community"





## What is population health and how does this relate to social determinants of health?

## **Population Health**

## "Health outcomes of a group of individuals, including the distribution of such outcomes within the group." (Kindig, What is Population Health?)

- Groups can be based on geography, race, ethnicity, age, language, or other arrangements of people
- Focus Health Outcomes (what is changed, what are the impacts, what results?)
- What determines the outcomes (determinants of health)?
- What are the public policies and the interventions that can improve the outcomes?

## Center for Rural Health

## **Health Equity**

- "Attainment of the highest level of health for all people. Achieving health equity requires valuing everyone equally with focused and ongoing societal efforts to address avoidable inequalities, historical and contemporary injustices, and the elimination of health and health care disparities." (Healthy People 2020)
- Equity is aspirational and it relates to previous discussion on our personal and societal values. (e.g. health care as a right)
- To achieve some level of equity we must first address disparities.

## Center for Rural Health

## **Health Disparity**

- "a particular type of health difference that is closely linked with social, economic, and/or environmental disadvantage. Health disparities adversely affect groups of people who have systematically experienced greater obstacles to health based on their racial or ethnic group; religion; socioeconomic status; gender; age; mental health; cognitive, sensory, or physical disability; sexual orientation or gender identity; geographic location; or other characteristics historically linked to discrimination or exclusion." (Healthy People 2020)
- Social Determinants of Health are factors to consider.
- We work to address SDOH to address disparity so as to achieve health equity and to improve population health (very simple <sup>(i)</sup>).

### Factors Contributing to Health

Outside Health Care System	Related to the Health Care System	
Societal Factors	Care Delivery	Regulatory Environment
Food Safety	Quality of care	• Medicare payment rates and
Health food availability	• Efficiency	policies
Housing conditions	Access	• Medicare and Medicaid care
Neighborhood violence	Physician training	delivery innovation
Open space and	Health IT system availability	CON regulation
parks/recreation availability	• Distance to and number of	Medicaid/CHIP policies
Genetic inheritance	hospitals, primary and urgent	(payment rates, eligibility)
Disease prevalence	care centers, retail clinics, etc.	Implementation of ACA
Income levels	• Provider supply (MDs, RNs, etc.)	Local coverage
Poverty rates	Physician mix (primary versus	determinations (LCDs)
Geographic location	specialty care)	• Other local, state, and federal
Unemployment rate	Payer contracts	laws that impact the way
• Uninsured/underinsured rate	Physician employment and	health care is delivered and
• Median age	payment structure	which treatments are
• Sex	Disease management	provided
Race/ethnicity	Populations subgroup disparity	
Pharmacy availability	Advanced technology availability	
Care-seeking behaviors	Care integration and	
Health literacy	coordination	
Patience choice	Behavioral health availability	
Morbidity rates	Cultural and linguistic access	
• Transportation availability		
		<b>Center</b> for

Source: Hospital Research Education Trust, Mdnaging Population Health, The Role of the Hospital, AHA, 2012

The University of North Dakota School of Medicine & Health Sciences





## Social Determinants of Health (Sometimes called Drivers of Health)

#### World Health Organization definition:

"the circumstances in which people are born, grow up, live, work and age, and the systems put in place to deal with illness. These circumstances are in turn shaped by a wider set of forces: economics, social policies, and politics."

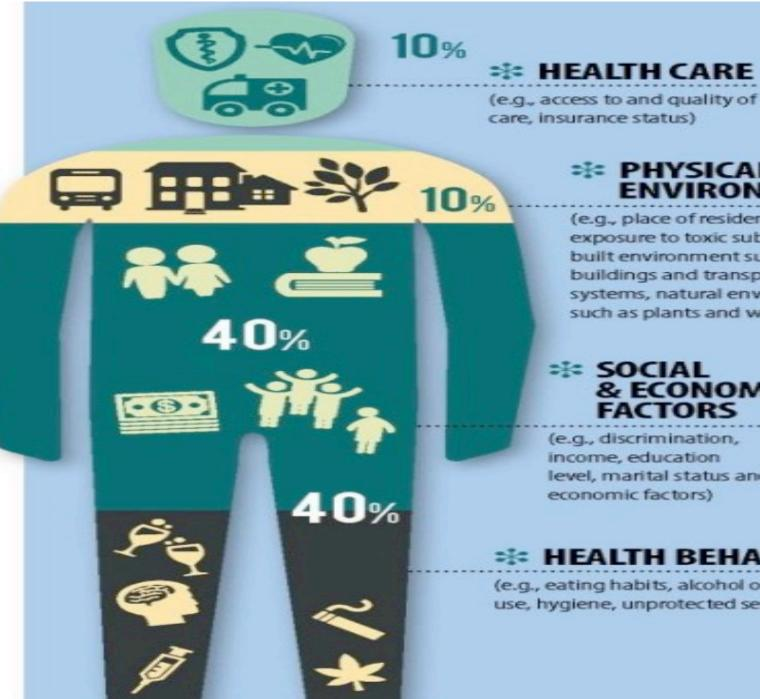




#### Multiple concepts involved in health equity

- Ability to achieve the best possible level of health or live one's healthiest life
- Absence of health and health care disparities
- Elimination of challenges that cause inequities, such as poverty and discrimination
- Access to opportunities that promote health, including health care and fair employment





#### **PHYSICAL** ENVIRONMENT

(e.g., place of residence, exposure to toxic substances, built environment such as buildings and transporation systems, natural environment such as plants and weather)

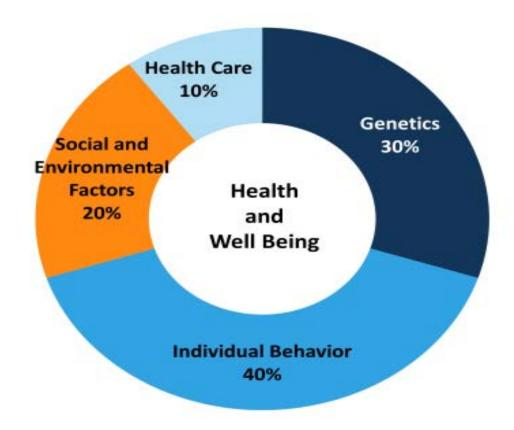
#### SOCIAL & ECONOMIC FACTORS

(e.g., discrimination, income, education level, marital status and economic factors)

#### **HEALTH BEHAVIORS**

(e.g., eating habits, alcohol or substance use, hygiene, unprotected sex, smoking) Figure 1

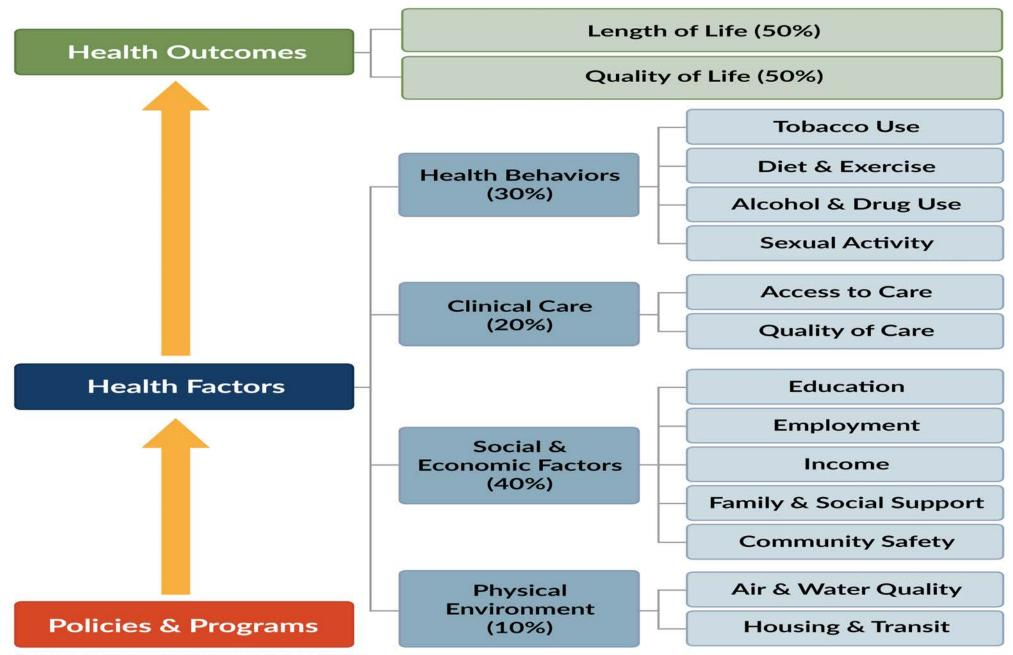
**Impact of Different Factors on Risk of Premature Death** 



SOURCE: Schroeder, SA. (2007). We Can Do Better — Improving the Health of the American People. NEJM. 357:1221-8.



#### **County Health Rankings Model**



County Health Rankings model © 2014 UWPHI



WalshCenter



## **Population Health and Public Policy**

## Population Health in the Affordable Care Act (2010)

- Provisions to expand insurance coverage by improving access to the health care delivery system (Medicaid expansions, state insurance exchanges "Marketplace", support for community health centers, NHSC, safety net)
- Improving the quality of the care delivered (National Strategy for Quality Improvement, CMS Center for Medicare and Medicaid Innovation, and establishment of the Patient-Centered Outcomes Research Institute)

## Population Health in the Affordable Care Act

- CMS Innovation Center development and testing of innovative health care payment and service delivery models (better care, better health, and lowered costs through improvements in the health system)
  - **o** Alternative Payment Models
    - This is value based (VBC) or movement from "volume to value" not solely FFS but care and payment based on outcomes/value (care coordination, annual wellness visits AWV).
    - Accountable Care Organizations (ACO)- Shared Savings is most common- 23 independent CAHs in ND (RRHVN in a CIN) – *Nationally 1/3 of all 1350 CAHs in an* ACO. (ND 65% of CAHs)
    - > MACRA and MIPS (system change an alternative payment models clinicians).
    - Continuous change and evolution since 2014.
      - ✓ A range of ACO models and shifts to consolidation.
      - ✓ Yet a new rural ACO model in 2024.
    - Simultaneous focus on increase quality and lowering cost.
- BCBSND Blue Alliance
- CPC+ (26 rural clinics in a medical home model)

## Population Health Impacted by 2021 Infrastructure Act

- \$1.2 trillion physical infrastructure that can improve population health
- "Once in a generation investment...think long term"
- Focus
  - Clean drinking water replace lead water pipes
  - $\circ$  Roads and bridges
  - $\circ$  Air quality
  - Plug orphan oil wells
  - High speed internet –broadband telehealth access
  - Electric transmission –invest in a clean energy power grid



## Population Health Impacted by 2022 Inflation Act

- Lower prescription costs Medicare –cap of \$2,000 yearly.
- Insulin cost capped at \$35 a month (Medicare) and no deductible.
- Medicare can negotiate prices with drug manufacturers.
- Lower health insurance costs in Marketplace. Caps on out of pocket costs
- Reduce carbon emissions by 40 percent.
- Reduce deficit minimum large business tax.

## Population Health Impacted by 2022 Omnibus Budget Act

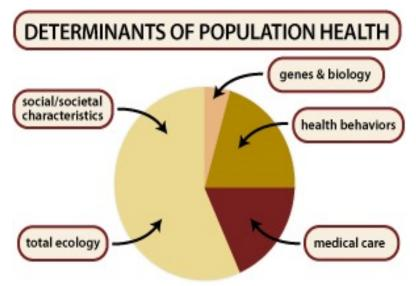
- \$1.7 Trillion Package (including health impacts)
- Telehealth extension.
- APM (Alternative Payment Model) Bonus- expand value payments which include population health.
- Nursing and Allied Health Education payment.
- Extends funding for CHIP.
- Extends coverage for children under Medicaid and CHIP.
- Improves Medicare mental health services.

## Population Health Provides the Best Definitional Framework

It focuses on measurable outcomes from multiple sectors

- Clinical outcomes
- Education levels
- Poverty rates
- Environmental factors

Creating a holistic picture of a community's health



## Rural ND and Value Based Care (Structural Changes for Population Health)

#### • North Dakota Rural Health Value (ND RHV)

- CDC Health Equity funds –CRH over \$3 million -5 projects.
- Volume to Value is one 2022-2023.
- ND RHV U of. IA, Stratis Health, HealthPoint Health 1 year project.
- 5 CAHs intensive, all 37 overview, Environmental Scan, Community Engagement, modeling of ND CAH data on various value models.
- 2024 focus on public health and statewide stakeholders.
- Rough Rider High Value Network.
  - 23 CAHs independent (will grow)
  - Non-Profit.
  - Maintain independence and autonomy but work as a network.
  - Shared services –new services difficult for one hospital to establish on own.
  - Joint purchasing.
  - Develop value-products/process, prepare for contracts
  - Population health focus improve health, better care, lower cost

## Rural ND and Value Based Care (Structural Changes for Population Health)

- Path to Value (National Rural Health Resource Center Duluth, MN)
  - o 7 ND CAHs
    - Education on VBC –determine issues, strategy, community engagement
    - Carrington -Mental health screenings
    - Cavalier Diabetes care management, ED visits, and AWV
    - Cooperstown Chronic Care Management and AWV
    - McVille Dementia screening (partner with public health)
    - Rolla –Colorectal cancer and home care champion
    - Stanley Mental health/behavioral health/SUD
    - Wishek –Diabetes and AWV

#### Rural Healthcare Provider Transition Project

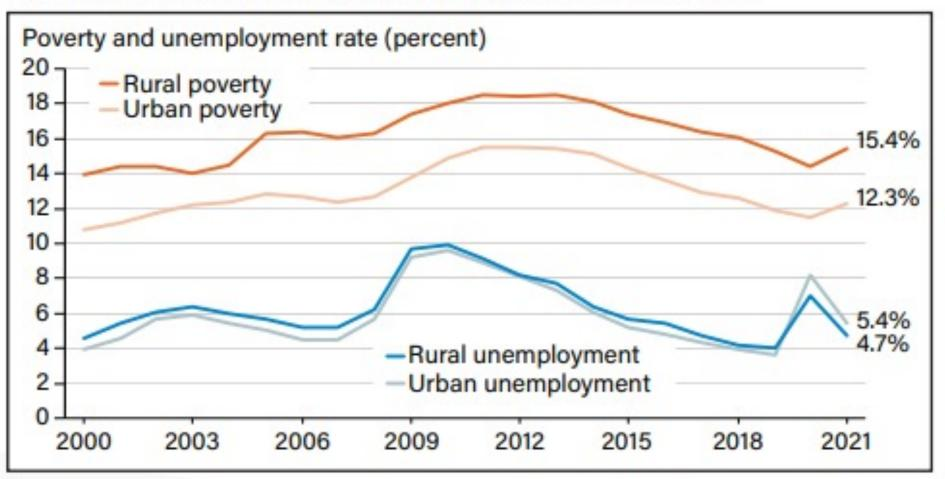
- National effort work with 5 CAHs a year
- ND access to education
- National Advisory Council

## **Social and Economic Factors of SDOH**





#### U.S. rural and urban poverty and unemployment rates, 2000-21



Note: Rural/urban status is based on 2013 county nonmetro/metro delineations as determined by the Office of Management and Budget.

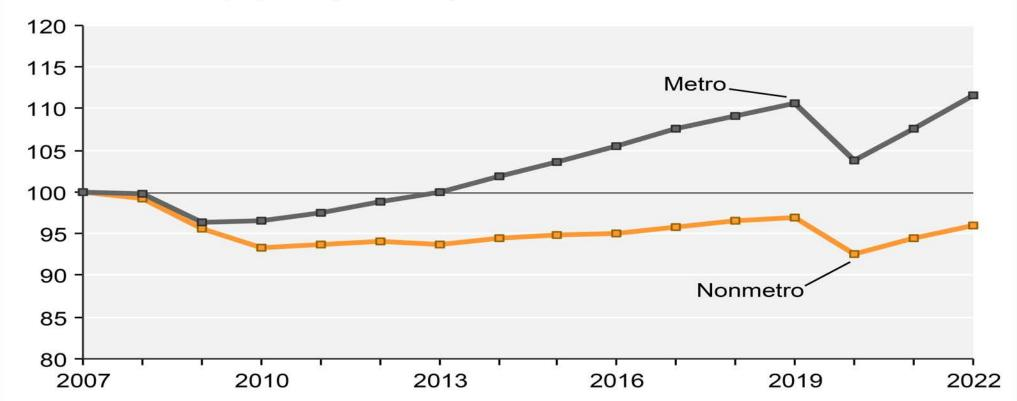
Source: USDA, Economic Research Service using data from U.S. Department of Commerce, Bureau of the Census (poverty) and U.S. Department of Labor, Bureau of Labor Statistics (unemployment).





#### U.S. employment in metro and nonmetro areas, 2007-22

Percent of 2007 employment (2007=100)

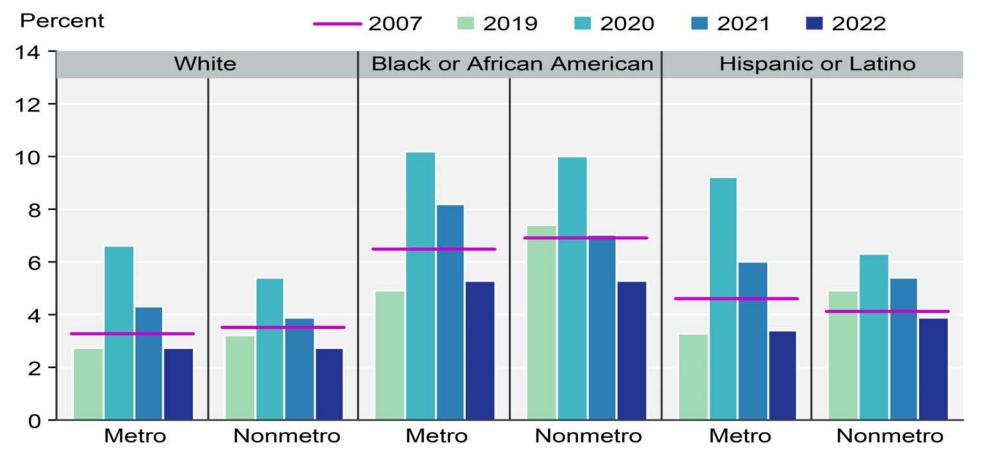


Note: Employment is based on annual average total employment by county, summarized by metro and nonmetro status based on the 2013 definition of metropolitan counties, as determined by the U.S. Office of Management and Budget. Source: USDA, Economic Research Service using data from the U.S. Department of Labor, Bureau of Labor Statistics, Local Area Unemployment Statistics program (April 21, 2023 release).





U.S. unemployment rates for the prime-working-age population (ages 25 to 54) in metro and nonmetro areas by race/ethnicity, 2007 and 2019–22

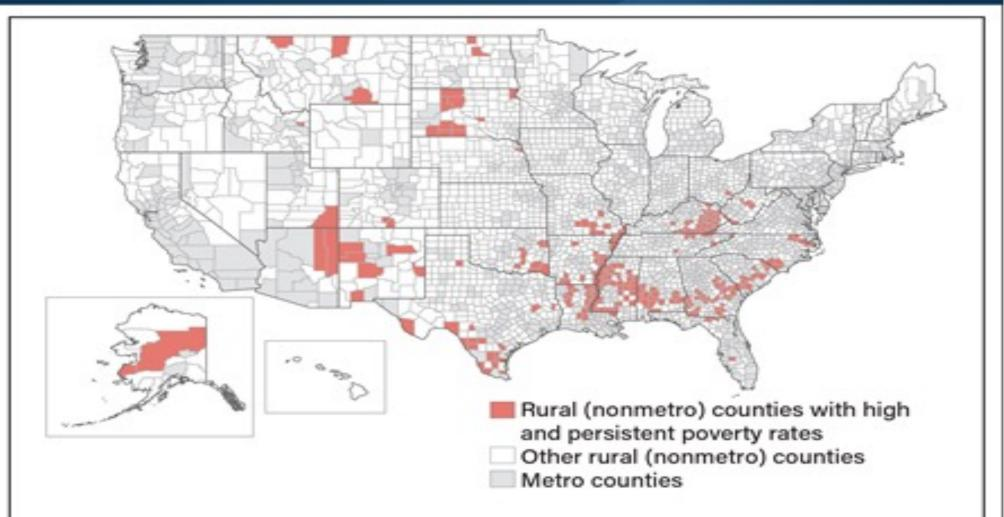


Note: Metro and nonmetro designations for 2007 are based on the 2003 definition of metropolitan counties; designations for 2019, 2020, 2021, and 2022 are based on the 2013 definition, as determined by the U.S. Office of Management and Budget. Source: USDA, Economic Research Service using data from the U.S. Bureau of Labor Statistics, Current Population Survey.



#### High and persistent poverty rates in U.S. rural counties, 2019





Notes: High and persistent poverty county = county designated as persistent poverty (over the 30-year period ending with 2007-11) in the USDA, Economic Research Service County Typology Codes 2015 edition and high poverty in the current period (2015-2019). Nonmetro (rural) status determined by 2013 metropolitan area designations from the U.S. Office of Management and Budget.

Source: USDA, Economic Research Service using 1980, 1990, and 2000 decennial census data and American Community Survey 5-year estimates for 2007-2011 and 2015-2019.

#### Poverty rates by age group and metro/nonmetro residence, 2019

Percent poor (individuals) 30 Nonmetro Metro 24.0 25 21.1 20 17.3 16.1 15.4 15.0 15 11.9 11.0 10.3 9.3 10 5 0 Children. Children, Working age, Seniors, 65 All ages 18-64 years under 5 years under 18 years years or older Source: USDA, Economic Research Service using data from the U.S. Department of

Commerce, Bureau of the Census, annual American Community Survey, 2019.

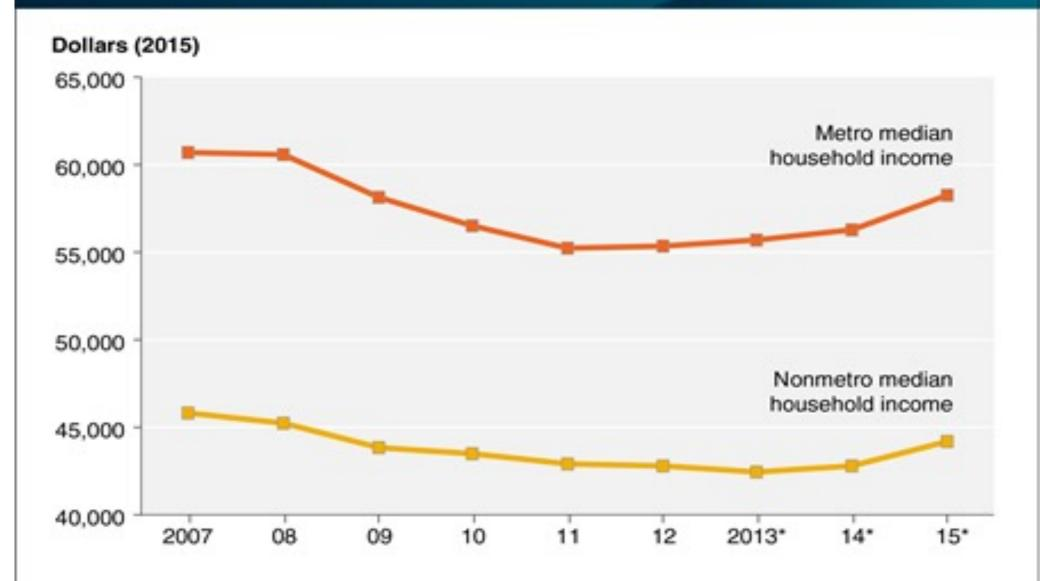
### **SDOH for Rural American Indian and Alaska Natives**

- Rural American Indian/Alaska Native (AI/AN) populations experience
   both personal and community disadvantages. In 2016, rural AI/AN were:
  - More likely to live in poverty (29%) than their rural white peers (10%).
  - More likely to live in counties falling into the highest quartile in the US for the proportion of households in poverty (61% or rural AI/AN rural residents versus 46% of rural white residents).
  - More likely to live in persistent poverty counties (37%) of rural AI/AN versus
     9% of rural white residents).
  - Rural AI/AN adults were much more likely to live in counties where > 16% of the population lacked health insurance (55% versus 19%).
  - Rural AI/AN age adjusted mortality rates were higher than those of white residents.
  - Prevalence of self reported poor/fair health was 23% for AI/AN versus 16% for white residents.
  - Higher obesity 35% vs. 31%.
  - (Source: Rural and Minority Health Research Center, University of South Carolina, July 2019).



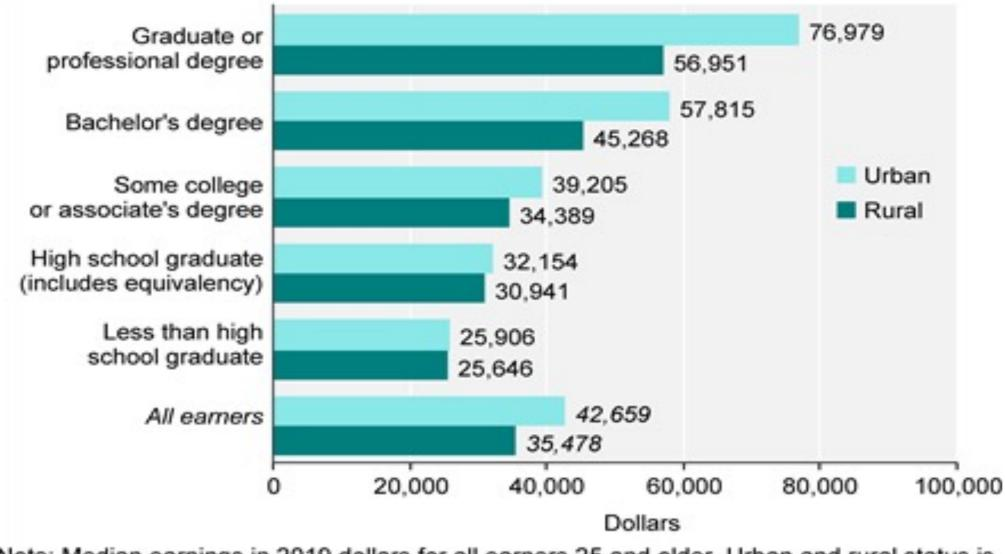


#### Real median household income (in 2015 dollars) by location, 2007-15



\*The OMB definition of metro areas changed in 2013, which moved some counties from nonmetro to metro status. This reduced the number of nonmetro households from 19.4 million in 2012 to 17.7 million in 2013. Source: USDA, Economic Research Service using data from the U.S. Census Bureau, American Community Survey.

#### U.S. median earnings in rural and urban areas by educational attainment, 2019



Note: Median earnings in 2019 dollars for all earners 25 and older. Urban and rural status is determined by Office of Management and Budget's 2018 metropolitan area definitions. Source: USDA, Economic Research Service using data from the U.S. Department of Commerce, Bureau of the Census, 2019 American Community Survey.



## **Health Care Factors on SDOH**

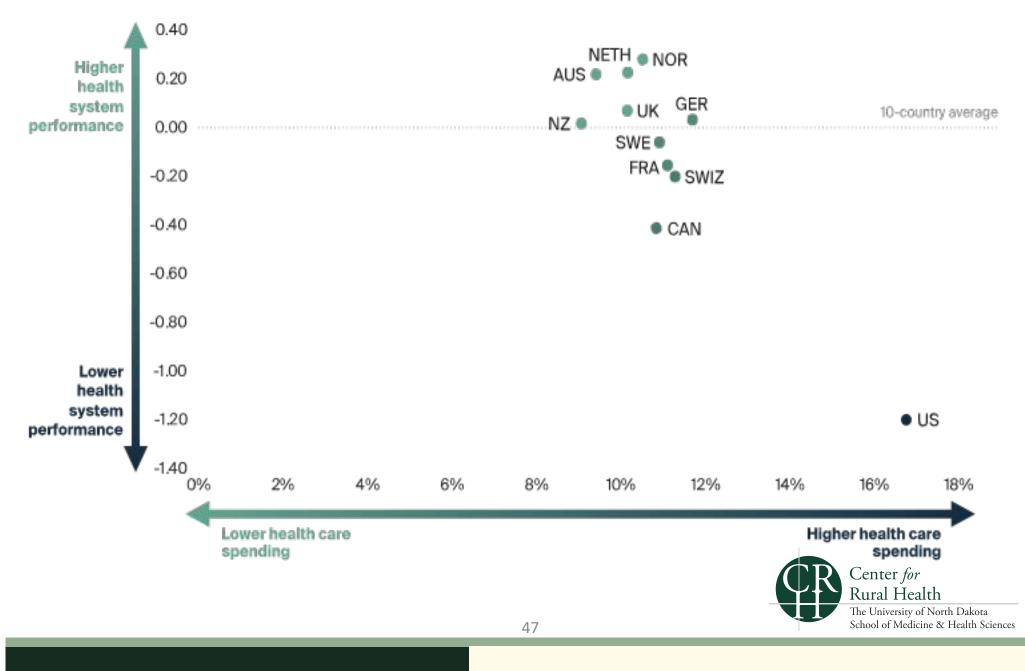


### **General Observations on the Health Care System**

- Most people give too much credit to health care/clinical care when thinking of their health and not realizing it is likely 10-20% of health status.
- US spends more on health care than any other country at about \$4.6 Trillion a year in 2023 (\$12,900 per capita vs. Germany, \$6,700; France, \$5,500; Canada, \$5,400; United Kingdom, \$5,200; and Japan, \$4,700. (2020 data). (Source Commonwealth Fund
- 18% of US GDP Germany, 11%; Canada, 11%, and GB, 10%.
- We spend more yet health outcomes are lower.
  - Lower life expectancy with the US at 78.6 years and Switzerland at 83.6 years. (Varies by race). American Indian is about 73 years.
  - $\circ~$  US has highest chronic disease burden.
  - US has highest suicide rate.
  - US has highest rates of obesity.
  - US residents visit medical providers less frequently.
  - US second highest rate of hospitalization for hypertension and diabetes.

Center for Rural Health The University of North Dakota School of Medicine & Health Sciences

### Health Care System Performance Compared to Spending (August 2021 Commonwealth Fund)





## **Health Behavior Factors on SDOH**

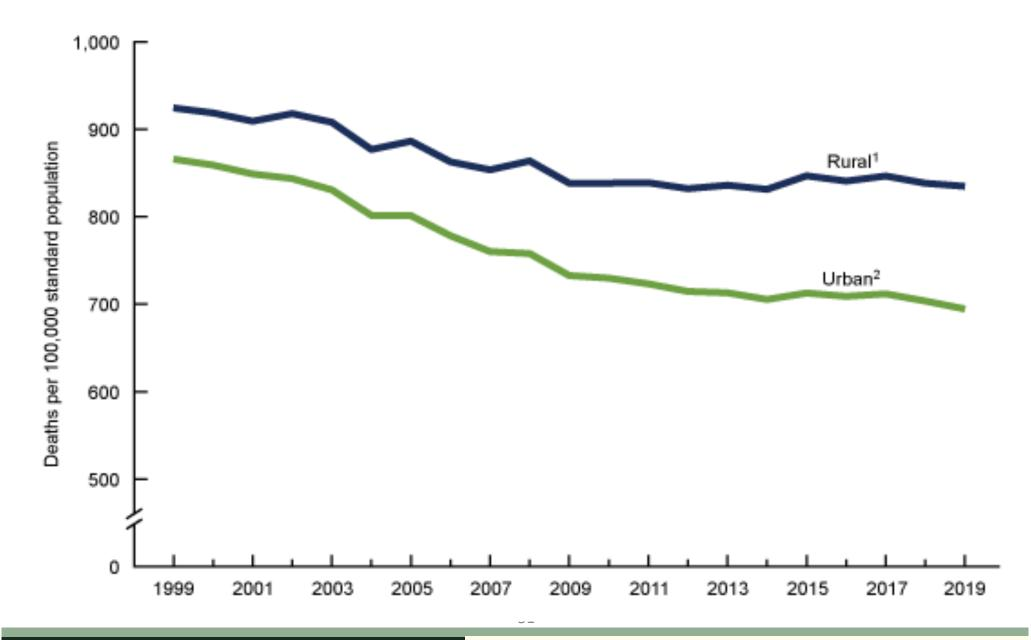


### **General Observations on Rural Health Behaviors**

- Health behaviors include activities like physical activity, diet and nutrition, social engagement, safety, avoiding tobacco and other harmful substances, and other actions that contribute to general health and quality of life (Determinants of Health in Rural Communities, Henning-Smith).
- Rural have **limited access to healthy food** and fewer opportunities to be physically active compared to urban.
- Rural residents higher rates of smoking, higher risk jobs, higher sedentary life style, and lower rates of maintaining healthy body weight (Henning-Smith).
- Can lead to greater rates of obesity, high blood pressure, diabetes, and cancer.
- Can lead to **higher rates of poor health outcomes and mortality** (Henning-Smith).
- Consider how socio-economic, physical, and heath care all influence health behaviors.



#### Age-adjusted death rates, by urban-rural classification: United States, 1999–2019







# Ok, I get the rural and community angle, and I get the population health and determinants of health but how do rural communities and providers respond to issues?





### Health Issues According to **Rural North Dakotans 2023**

- CRH Community Health Needs Assessment Process (CHNA) in 2021-2023 conducted with ٠ rural hospitals and many public health units (required under ACA for non-profit)
- All 36 CAHs reporting •
- Top 2-5 ranked community health issues -152 needs ranked (4.2 per CHNA) -26 categories
- Issues
  - Mental Health 0 Substance Abuse 0 Attracting and retaining young families 17\* Ο Having enough child daycare services 15\* Ο Availability of resources elders in their homes 8\* Ο 5\* Not enough exercise/not enough places 0 Not enough jobs with livable wages 5 0 Not enough healthcare staff in general 4 \*\* (new) Ο Affordable Housing 4 0 Access to healthcare 4\*\* (new) Ο Ability to retain primary care providers 4\* Ο Transportation 2 \*\* (new) Ο 2\* Cancer Center for Ο Rural Health 1\* Obesity Ο 55 The University of North Dakota School of Medicine & Health Sciences Availability of PC providers including nurses  $1^*$  (was 11) Ο
- 31 of 36 CAH communities (was 30)
  - 18 of 36 CAH communities (was 30)

### **Rural ND Addressing Community Health (CHNA)**

### Obesity and physical activity

- O Community farmer's market
- Pilot wellness programs with hospital staff
- $\circ$  Monthly cooking classes
- $\circ$  12 week weight management program
- o Community run and/or walk
- Community access to school fitness center
- o CDM monitor program



Step competitions (pedometers)



### **Rural ND Addressing Community Health (CHNA)**

#### Healthcare workforce

○ Increase use of social media



- Create community marketing group hospital, economic development, chamber of commerce
- Support local students, financial support for nursing and medicine, and other health professions
- Create local R & R committee with representatives from community – school, bank, business, realtor, church, younger people
- Create a promotional video
- Work with CRH workforce specialist



### **Rural ND Addressing Community Health**

### Mental health

- OHire mental health nursing specialist in the hospital
- Develop mental health screenings in schools
- Oconnect to "Behavioral Health Bridge" at UNDSMHS and UNDCONPD https://ruralhealth.und.edu/projects/behavioral-health-bridge
- Support groups
- Work with university MSW, counseling. and psychology programs for student interns
- Tele-mental health







### Rural ND Addressing Community Health (CHNA)

### • Not Enough Jobs with Livable Wages

- Promote jobs in healthcare as they tend to provide high paying jobs. Jobs.net website lists all jobs by North Dakota community
- Create a liaison between hospital and area economic or jobs development corporation to promote economic impact of healthcare jobs. North Dakota CAHs have an average economic impact of \$6.4 million and contribute about 220 jobs to the community
- Start a local scholarship for health education with understanding recipient returns to the community for service for a specified period of time
- Focused community dialogue on job growth

59





### Rural ND Addressing Community Health (CHNA)

- Child Daycare Services
  - Offer incentives in the form of subsidies for licensed home daycare providers and/or subsidies to employees
  - Promote <u>Child Care Aware of North Dakota</u> as resource to find local child care centers
  - Offer extended Clinic hours, in evenings and weekends, for working parents
  - Offer hospital supported day care for healthcare employees





# Customized Assistance

### info@ruralhealthinfo.org

### 1-800-270-1898

Tailored Searches of Funding Sources for Your Project

Foundation Directory Search











Gateway provides easy and timely access to research conducted by the Rural Health Research Centers

## ruralhealthresearch.org

#### This free online resource connects you to:

- Research and Policy Centers
- Products & Journal Publications
- Fact Sheets
- Policy Briefs
- Research Projects
- Email Alerts
- Experts
- Dissemination Toolkit

#### Per Ostmo, MPA, Program Director

Tel: (701) 777-6522 • per.ostmo@UND.edu

#### Connect with us

- info@ruralhealthresearch.org
- facebook.com/RHRGateway
- 🔄 twitter.com/rhrgateway

Funded by the Federal Office of Rural Health Policy, Health Resources and Services Administration.





# **Contact us for more information!**

Center for Rural Health UND School of Medicine and Health Sciences 1301 N. Columbia Road, Stop 9037 Grand Forks, North Dakota 58202-9037 Brad Gibbens (brad.gibbens@und.edu) 701.777.2569 (desk) 701.777.3848 (CRH Main #) ruralhealth.und.edu

